Surname	Centre Number	Candidate Number
Other Names		0



GCSE - NEW

3400UB0-1



BIOLOGY - Unit 2:

Variation, Homeostasis and Micro-organisms HIGHER TIER

TUESDAY, 15 MAY 2018 – AFTERNOON

1 hour 45 minutes

For Ex	aminer's us	e only
Question	Maximum Mark	Mark Awarded
1.	7	
2.	13	
3.	6	
4.	11	
5.	4	
6.	5	
7.	5	
8.	9	
9.	9	
10.	11	
Total	80	

ADDITIONAL MATERIALS

In addition to this paper you may require a calculator and a ruler.

INSTRUCTIONS TO CANDIDATES

Use black ink or black ball-point pen. Do not use gel pen. Do not use correction fluid.

Write your name, centre number and candidate number in the spaces at the top of this page.

Answer **all** questions.

Write your answers in the spaces provided in this booklet. If you run out of space, use the additional pages at the back of the booklet, taking care to number the question(s) correctly.

INFORMATION FOR CANDIDATES

The number of marks is given in brackets at the end of each question or part-question.

Question 3 is a quality of extended response (QER) question where your writing skills will be assessed.

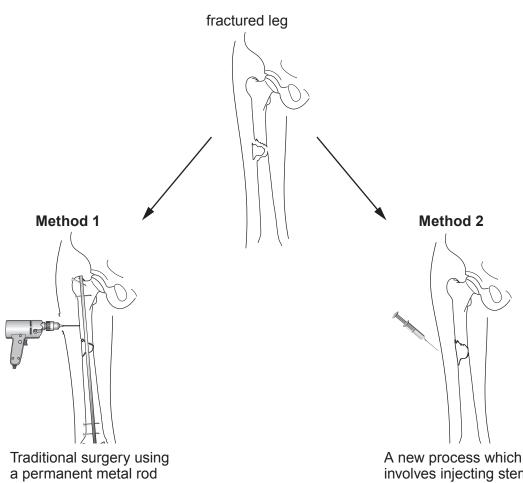


Answer all questions

The photograph below shows a young ice skater, Tracey, who falls and fractures her leg.



The diagram below shows two ways in which Tracey's fractured leg could be treated in a large modern hospital.



It is possible to stand after 2 days.

and screws.

A new process which involves injecting stem cells into fractured bone.

It is possible to stand after 3 weeks.



Expected results of treatment

Time after treatment	Percentage of b	Percentage of bone healing (%)			
(weeks)	Traditional surgery	Injection of stem cells			
10	10	12			
20	14	25			
30	19	38			
40	28	55			
50	41	70			
60	59	82			

(a)	Give one reason why Tracey might choose traditional surgery and one reason	why,
	alternatively, she might prefer to be treated by an injection of stem cells.	[2]

(b) (i) When fractured bones heal, cells divide and multiply by mitosis.

Complete the table below.

[2]

Mitosis in h	numan cells
chromosomes in mother cell	46
number of daughter cells produced after one division	
number of chromosomes in daughter cells	

(ii)	Following mitosis,	what must	happen	to stem	cells,	in order	for the	m to	repair	the
	fractured bone?									[1]

	T	
	(iii) State the name of the disease that can occur if cell division by mitosis is uncontrolled. [1]	Examine only
(c)	Stem cells can be obtained from both adults and embryos.	
	Give one reason why some people have a strong personal objection to the use of embryonic stem cells in medical research. [1]	
		7

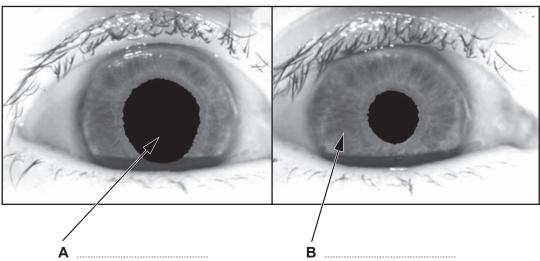


© WJEC CBAC Ltd. (3400UB0-1)

The photographs below show the appearance of an eye before and after a reflex action which occurs in response to a change in light intensity.

Before reflex action

After reflex action



(a)	(i)	Label A and B on the diagr	am.
. /	` '	0	

[1]

(ii)	From the photographs, describe how and why parts A and B of the eye alter v	wher
	the light intensity changes.	[3]

[1]



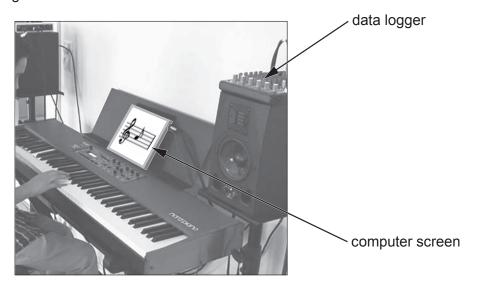
© WJEC CBAC Ltd.

(b) Josie investigated reaction time in humans.

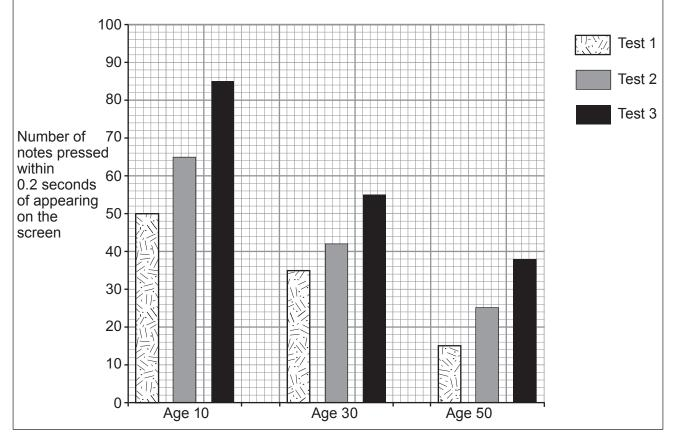
She tested three people, two males and one female of ages 10, 30 and 50 years old. They had between one and 20 years experience of playing the keyboard.

By means of a computer app, 90 random music notes flashed one by one onto a screen. The person being tested then instantly pressed each note on the keyboard as soon as it was seen. Each person did the test three times. No incorrect notes were pressed.

A data logger recorded the number of notes which were pressed within 0.2 seconds of appearing on the screen.



The bar chart shows the results of the investigation.





© WJEC CBAC Ltd.

3400UB01	07	

(i)	How does repeating the test affect reaction time?	[1]
(ii)	Calculate the percentage change between tests 1 and 2 for age 50. Give y answer to one decimal place.	oui [2]
	Percentage change =	%
(iii) 	From the data, what two conclusions could you make about the effects of age reaction time?	or [2]
(iv)	Josie decided to try the investigation again and make it a fairer test of	the
(IV)	effects of age. State two variables which she should control.	[2]

13



Describe the structure and function of DNA (Diagrams will not be credited).	[6 QER]



© WJEC CBAC Ltd.

(3400UB0-1)

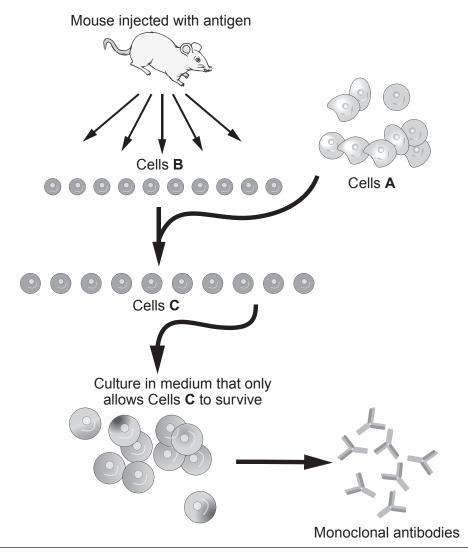
BLANK PAGE

PLEASE DO NOT WRITE ON THIS PAGE



4.	patie	nts. It	is a monoclonal antibody used to suppress the immune system of kidney transplant works by preventing white blood cells from attacking the cells of donor organs and educes the probability of rejection.	
	(a)	(i)	Apart from rejection, state another disadvantage of kidney transplants. [1]	
		(ii)	Explain why and how white blood cells of the recipient would attack the cells of the donor organ therefore leading to rejection. [3]	

(b) The diagram below shows a process for producing monoclonal antibodies.

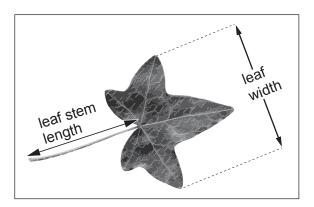


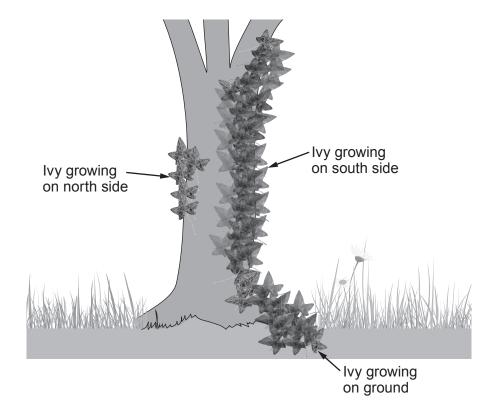


معا ا	the diagram and your own knowledge to answer the following questions.	
	e the name of the cells labelled:	
(i)	A	[1]
(ii)	В	[1]
(iii)	C	[1]
(iv)	State how the following cells were produced:	[2]
(,	В	
	C	
) State	e two other examples of medical uses for monoclonal antibodies.	[2]

5. Students investigated factors affecting leaf growth of ivy (*Hedera sp.*).

They measured the leaf stem length and the leaf width of 50 leaves of an ivy plant growing on the south side of a tree trunk at a height between one and two metres.





They compared these measurements with ivy leaves of the same ivy plant growing on the north side of the same tree trunk at the same height and also leaves from the same ivy plant growing flat on the ground.

© WJEC CBAC Ltd.

(3400UB0-1)

	Leaves from ivy growing on the south side	Leaves from ivy growing on the north side	Leaves from ivy growing on the ground
Mean leaf stem length (mm)	63	60	42
Mean leaf width (mm)	55	52	38
Ratio of leaf stem length to leaf width	1.15 : 1		1.11 : 1

Calculate the ratio of leaf stem length to leaf width for the ivy growing on the north side of the tree and **write your answer in the table**. [2] (a) SPACE FOR WORKING

,	Suggest wh for the ivy tree.	•				_	
	tree.						[1]

Students recorded the data for the ratio in the frequency table below. (b)

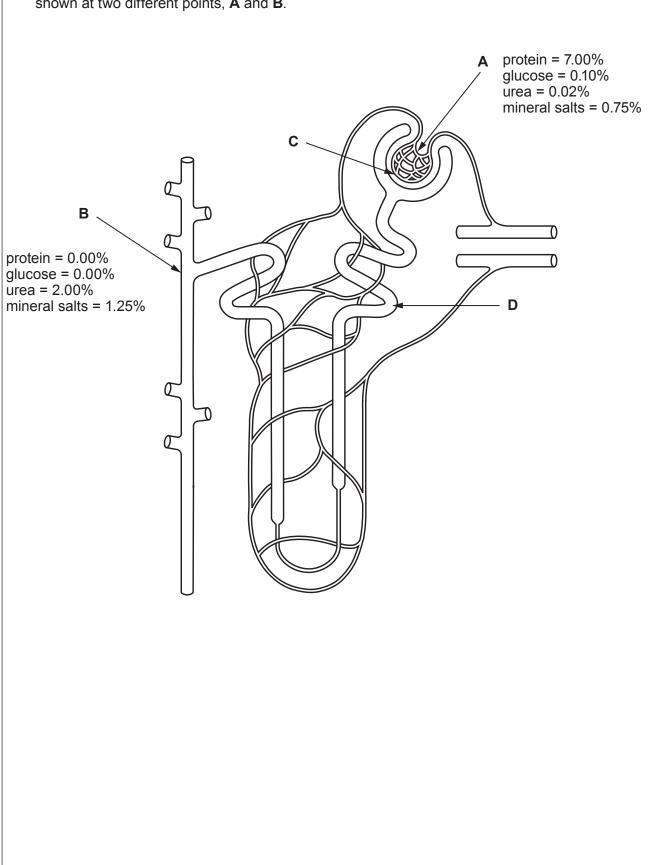
Ratio	South facing	North facing	Ground growing
0.51 - 0.75	7	4	4
0.76 - 1.00	9	7	13
1.01 - 1.25	15	27	24
1.26 - 1.50	13	9	7
1.51 - 1.75	3	5	2
1.76 - 2.00	0	0	0

State the type of variation shown by the ratio.	[1]

4

Turn over.

6. The diagram below represents a human nephron. The concentration of various substances is shown at two different points, ${\bf A}$ and ${\bf B}$.





		the diagram and your own knowledge to answer the following questions.	
	(i)	Name and describe the process occurring at point C .	[2]
	(ii)	Explain why the concentration of glucose is different at points A and B .	[1]
	(iii)	State the name of structure D .	[1]
(b)		e a reason for the increase in the concentration of urea and mineral salts by and ${f B}$.	oetween [1]

5

Some (a)	e students investigated the tropic responses of the dandelion (<i>Taraxacum officinale</i>). State what is meant by tropic responses.	[1]
(b)	The students set up the apparatus shown below on a south-facing window-sill.	
	dandelion plastic pipette filled with water	
	plasticine After 2 hours	
	dandelion	
	The students concluded that the dandelion had shown positive phototropism.	
	Suggest why the students cannot be confident in their conclusion. Explain how they concluse the method to improve confidence in their conclusion.	ould [3]
(c)	State the name of the plant hormone responsible for phototropism.	[1]







8.

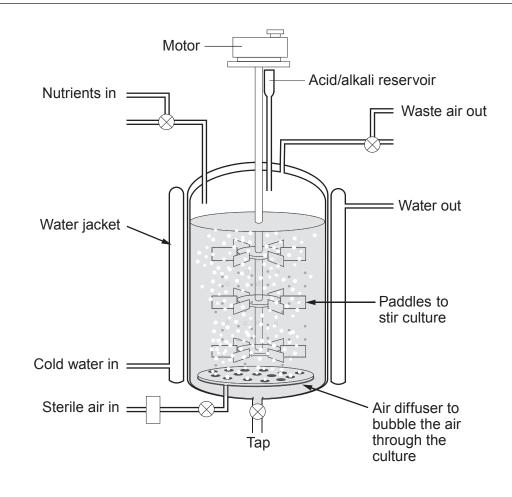


Penicillin is an antibiotic that is produced by several species of a fungus from the genus *Penicillium*. Its effect was first identified by Alexander Fleming in 1928. It was only in 1939 that Penicillin was extracted by Howard Florey and Ernst Chain at Oxford University and later developed for use as an antibiotic. The industrial scale production of penicillin was developed in the USA between 1941 and 1943 in response to the high number of soldiers who were dying due to diseases linked to their wounds during World War II.

Penicillium can be grown industrially in a tank called a fermenter. An example is shown in the diagram opposite:



Examiner only



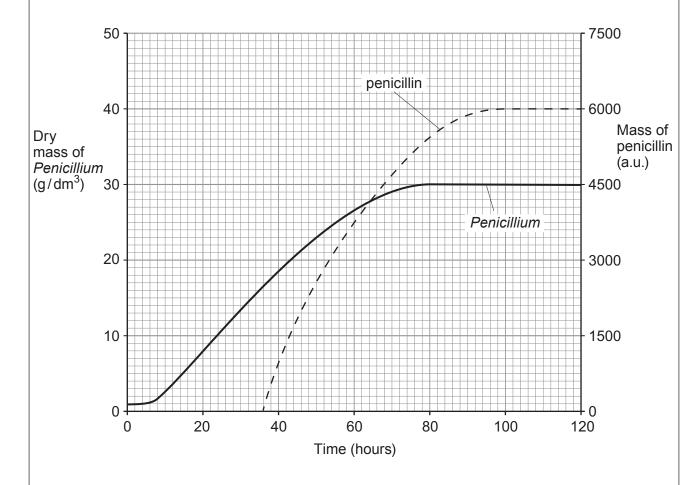
(a)	(i)	State how penicillin helped save the lives of wounded soldiers.	[1]

- (ii) Name a group of microorganisms that would not be affected by antibiotics. [1]
- (iii) State a danger of new drug treatments. [1]
- (b) Use the diagram of the fermenter and your own knowledge to answer the following question.

Other than nutrients, state **one** factor that affects the growth of *Penicillium* and state how it can be controlled by the fermenter. [1]

Examiner only

(c) The graph below shows the quantity of penicillin and *Penicillium* inside the fermenter at 25°C over a period of time:



Using the graph:

(i) Calculate the mean growth rate of *Penicillium* between 20 and 50 hours. [2]

Growth rate =g/dm³/hour

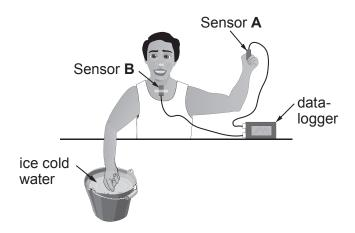
	(ii) Identify the optimum time for the penicillin to be extracted from the fermenter and justify your answer. [2]	Examine only
(d)	Draw a line on the graph to estimate the effect of increasing temperature from 25°C to 28°C on the dry mass of <i>Penicillium</i> produced between 0-120 hours. [1]	9



Turn over.

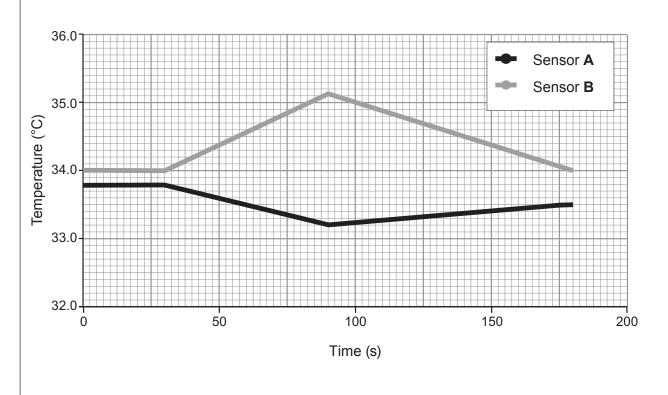
9. Dylan set up an experiment to study negative feedback mechanisms associated with rapid cooling of the hand.

A temperature sensor was held between the fingertips of a volunteer and another sensor was taped to the skin on the upper chest. The sensors were connected to a data logger that was set to record for three minutes.



The volunteer placed their right hand into ice cold water 30 seconds after the recording started. The hand was then removed from the ice cold water after a further 30 seconds.

The results from the data logger are shown below:





© WJEC CBAC Ltd.

(3400UB0-1)

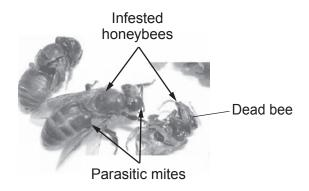
(a)	(ii) Describe the results for sensor A after the hand was placed in the ice cold (iii) Explain the change in temperature recorded by sensor A between 30 second 90 seconds. Suggest the reason for the increase in the temperature recorded by sensor B be 30 seconds and 90 seconds.	Exam only	
(b)	(i)	Describe the results for sensor A after the hand was placed in the ice cold water.	
	(ii)	Explain the change in temperature recorded by sensor A between 30 seconds an 90 seconds.	
(c)	Sug 30 s	gest the reason for the increase in the temperature recorded by sensor B betwee econds and 90 seconds.	
(d)		gest how the results of the experiment would differ if the volunteer had consumed a holic drink 20 minutes before the start of the experiment.	



Turn over.

9

10. Varroa destructor is a parasitic mite of honeybees. A colony of honeybees affected by the parasite becomes weakened and eventually dies out. The parasitic mite originated in Asia, where it is a pest of the Asian honeybee, *Apis cerana*. It has spread across most continents, arriving in the UK in the early 1990s and affecting the native European honeybee, *Apis mellifera*.



(a)	Use your knowledge of classification to suggest why the parasitic mite was able to	spread
. ,	from the Asian to the European honeybee.	[2]
	•	

In 2014-2015 there were 1650 registered beekeepers in Wales who kept bee colonies, each of which is one beehive. The National Bee Unit recommends that honeybees should be treated with pesticides to try and reduce the numbers of the parasitic mite in beehives.

In recent years many beekeepers in North West Wales have stopped treating their bees with pesticides. These beekeepers believe that there is no difference in colony losses between bees treated with pesticides and bees not treated with pesticide.



The table below shows Winter Losses (the number of colonies that died out) between 2010-2015 in North West Wales.

	Number of beekeepers in the survey		Total number of	Number of treated	% winter loss in treated colonies	Number of colonies not treated	% winter loss in not treated colonies
Season	Treating	Not solonica a	colonies				
2010-2011	10	5	71	44	27	27	11
2011-2012	11	31	355	180	8	175	7
2012-2013	8	46	251	75	41	176	32
2013-2014	12	55	396	81	9	315	6
2014-2015	17	65	500	97	8	403	8

(b)	What percentage of beekeepers in Wales took part in this survey in 2014-2015?	[2]
	percentage of beekeepers =	. %
(c)	(i) Use the information in the table to state one conclusion about the effect of pesticides on winter losses of bees.	the [1]



11

	(ii)	Give two reasons why some beekeepers across the UK would argue that strength of evidence in this survey is weak.	th [2
(d)	the I	y attempts at control of the parasitic mite involved using the chemical, pyrethroid. ate 1990s the parasitic mite developed resistance to the chemical and beekeep advised to use other chemicals to control the pest.	
		ain why, over time, the pyrethroid chemical became less effective at killing sitic mite.	tl [
	••••••		
••••••	•••••		

END OF PAPER



26





Question number	Additional page, if required. Write the question number(s) in the left-hand margin.	Examine only
		\neg
		·····
		·····
		·····



Question number	Additional page, if required. Write the question number(s) in the left-hand margin.	Exam onl
-		\dashv
		· · · · · · · · · · ·



© WJEC CBAC Ltd.



PLEASE DO NOT WRITE ON THIS PAGE









